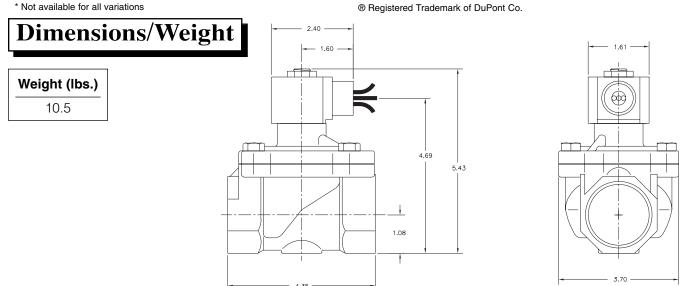
S21 Series



- 1 1/2" NPT
- Stainless Steel Body Type 316
- 2-Way Piloted Diaphragm
- Normally Closed



Materials	Seals:		Nitrile, Viton®, Ethylene Propylene					
	Orifice:	Pilot Main	Stainless Steel Stainless Steel Ø 1 1/4"					
Electrical	Standard Ho	ousing:	Encapsulated Waterproof Conduit (NEMA 4/4X)					
	Optional Hou	usings:	Metallic Conduit, Explosion-proof (NEMA 7), Grommet, Open Frame, Junction Box (single or dual knockouts), DIN; Contact GC Valves Customer Service for others.					
	Standard Voltages:		24, 120, 240 AC 60 Hz; 50 Hz available 6, 12, 24 DC; Contact GC Valves Customer Service for Additional Voltages.					
	Voltage Tole	rance:	±10% of applicable voltage					
	Coil Classes	:	F, H, N					
	Standard Lead Length:		24 inch					
Operating Temperature	Ambient (No	minal):	32°F to 125°F					
Mounting	Position:		Vertical and Upright					
Approvals*	Agency:		UL Listed, UL Recognized, CSA Approved					



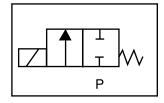
GC Valves Customer Service: 800-828-0484 (7:30am to 4pm ET) or 800-582-4232 (7:30am to 4pm PT)

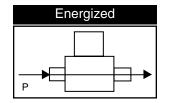


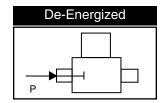
S211 – 1 1/2" NPT, Stainless Steel Body, Type 316, Normally Closed

Valve Selection List

Normally Closed







Size	Size		C	perating Pressure Differential (psi) Maximum						i)	emp.	<u>8</u>	Power Consumption		Model Code		
Pipe Si	Orifice		ш	Air/	Gas	Wa	ater	Ligh	t Oil	Ste	am*	Max Fluid Temp.	Material	(Wa	• .	(120V/60HZ — 110V/50HZ) Shown	
NPT	IN	C _v	Minimum	AC	DC	AC	DC	AC	DC	AC	DC	°F	Seall	AC	DC	Stainless Steel Body Type 316	
1 1/2	1 1/4	25	5	200	150	150	150	_	_	_	_	295	EPR	8	9	S211GF02E7HJ2	
	1 1/4	25	5	200	150	150	150	85	85	_	_	180	Nitrile	8	9	S211GF02J7HJ2	
	1 1/4	25	5	200	150	150	150	85	85	_	_	230	Viton	8	9	S211GF02L7HJ2	
	1 1/4	25	5	_	_	_	_	_	_	50*	50*	295	EPR	8	9	S211GH02E7HJ2	

^{*} Class H Coil Recommended for Steam and Other High Temperature Applications

Part Numbering

1	2	3	4	5	6	7 8	9	10	11	12 13
S	2	1	1	G	F	0 2	E	7	H	J 2
	Series Operating Mode		Housing*	Coil Class*	Voltage*	Seal Material	Body Material	Pipe Connection	Orifice Size	
	S21		1: Normally Closed	G: Conduit	F: Class F H: Class H	02: 120/60 110/50	E: EPR J: Nitrile L: Viton	7: 316 SS	H: 1 1/2" NPT	J2: 1 1/4"
			* See the "Engineering Guide" for additional voltages, variations and options.							

Coil Data

Coil Family
Type Size
ALL S3

Frequency (Hz)		60	50
Nominal Power (VA)	Inrush	36	36
	Holding	13	14