S20 Series



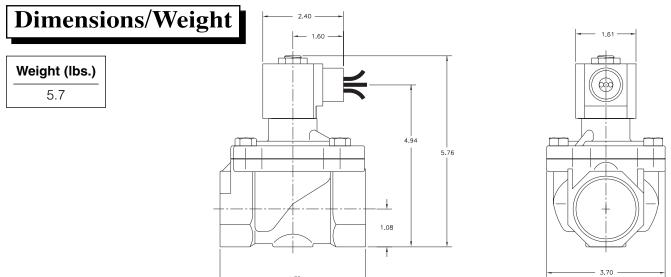
- 1 1/4" NPT
- Brass Body
- 2-Way Zero Differential Piloted Diaphragm
- Normally Closed



Materials	Seals:		Nitrile, Viton®, Ethylene Propylene					
	Orifice:	Pilot Main	Stainless Steel Brass Ø 1 1/4"					
Electrical	Standard Ho	ousing:	Encapsulated Waterproof Conduit (NEMA 4/4X)					
	Optional Ho	usings:	Metallic Conduit, Explosion-proof (NEMA 7), Grommet, Open Frame, Junction Box (single or dual knockouts), DIN; Contact GC Valves Customer Service for others.					
	Standard Voltages:		24, 120, 240 AC 60 Hz; 50 Hz available 6, 12, 24 DC; Contact GC Valves Customer Service for Additional Voltages.					
	Voltage Tole	rance:	±10% of applicable voltage					
	Coil Classes	:	F, H, N					
	Standard Lead Length:		24 inch					
Operating Temperature	Ambient (No	minal):	32°F to 125°F					
Mounting	Position:		Vertical and Upright					
Approvals*	Agency:		UL Listed, UL Recognized, CSA Approved					

^{*} Not available for all variations

[®] Registered Trademark of DuPont Co.



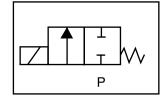
GC Valves Customer Service: 800-828-0484 (7:30am to 4pm ET) or 800-582-4232 (7:30am to 4pm PT)

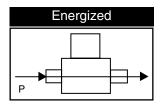


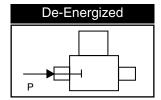
S201 – 1 1/4" NPT, Brass Body, Normally Closed

Valve Selection List

Normally Closed







Size		OIZG	C		Operating Pressure Differential (psi) Maximum						emp.	<u>8</u>	Power Consumption		Model Code	
Pipe Si	Orifice		imum	Air/	Gas	Wa	ater	Ligh	nt Oil	Steam*	Max Fluid Temp.	Material	(Watts)		(120V/60HZ — 110V/50HZ) Shown	
NPT	IN	C _v	Minim	AC	DC	AC	DC	AC	DC	AC	°F	Seall	AC	DC	Brass Body	
	1 1/4	18	0	100	100	100	100	_	_		290	EPR	10	_	S201GF02ÔÍ GJ2	
1 1/4	1 1/4	18	0	100	100	100	100	_	_		180	Nitrile	10	_	S201GF02ÞÍ GJ2	
1 1/4	1 1/4	18	0	100	100	100	100	_	_		230	Viton	10	_	S201GF02XÍ GJ2	
	1 1/4	18	0	_	_	_	_	_	_	50*	295	EPR	10	_	S201GH02C5GJ2	

^{*} Class H Coil Recommended for Steam and Other High Temperature Applications

Part Numbering

1 2 3	4	5	6	7 8	9	10	11	12 13
S 2 0	1	G	F	0 2	C	5	G	J 2
Series	Operating Mode	Housing*	Coil Class*	Voltage*	Seal Material	Body Material	Pipe Connection	Orifice Size
S20	1: Normally Closed * Se		F: Class F H: Class H eering Guide	02: 120/60 110/50 " for additional v	C: EPR N: Nitrile V: Viton oltages, vari	5: Brass ations and op	G: 1 1/4" NPT	J2: 1 1/4"

Coil Data

Coil Family							
Type	Size						
All	S4						

Frequency (Hz)	60	50	
Nominal Power (VA)	Inrush	46	46
	Holding	18	19