

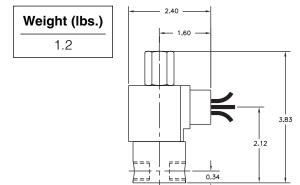
- 1/4" NPT
- Stainless Steel Body
- 3-Way Direct Acting
- Normally Open

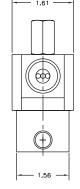


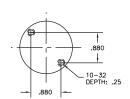
Materials	Seals:		Nitrile, Viton®, Ethylene Propylene or Teflon®					
	Orifices:	Top Main	Stainless Steel Stainless Steel					
Electrical	Standard Hou	using:	Encapsulated Waterproof Conduit (NEMA 4/4X)					
	Optional Housings:		Metallic Conduit, Explosion-proof (NEMA 7), Grommet, Open Frame, Junction Box (single or dual knockouts), DIN; Contact GC Valves Customer Service for others.					
	Standard Voltages:		24, 120, 240 AC 60 Hz; 50 Hz available 6, 12, 24 DC; Contact GC Valves Customer Service for Additional Voltages.					
	Voltage Toler	ance:	±10% of applicable voltage					
	Coil Classes:		F, H, N					
	Standard Lea	ad Length:	24 inch					
Operating Temperature	Ambient (Nor	minal):	32° to 125°F					
Mounting	Position		Any					
Approvals*	Agency		UL Listed, UL Recognized, CSA Approved					

^{*} Not available for all variations

Dimensions/Weight







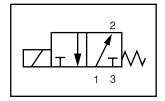
[®] Registered Trademark of DuPont Co.

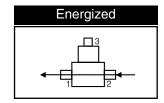


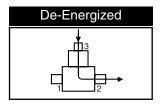
S304 – 1/4" NPT, Stainless Steel Body, Normally Open

Valve Selection List

Normally Open







		Orifice Size IN				C _V Operating Pressure Differential (psi)					Max Fluid Temp.		Power Consumption		Model Code	
Size				٥٧		Maximum				ial		(120V/60HZ — 110V/50HZ)				
Pipe 9					Air/0	Gas	Wa	iter	Ligh	t Oil	Me Iuid T	Material	(Wa	atts)	Shown	
NPT	Main	Тор	Main	Тор	AC	DC	AC	DC	AC	DC	°F	Seal I	AC	DC	Stainless Steel Body	
1	3/64	3/64	.05	.05	150	150	150	150			295	EPR	10	10	S304GF02C3BC3	
	3/64 1/16 .05 .10 150 120 150 120 — — 295 EPR 10 1		10	S304GF02C3BV1												
1/4	1/16	1/16	.08	.10	125	120	125	120	_	_	295	EPR	10	10	S304GF02C3BC5	
	3/32	3/32	.18	.23	75	25	75	25	_		295	EPR	10	10	S304GF02C3BC9	
	5/32	3/32	.41	.23	75	20	75	20		l	295	EPR	10	10	S304GF02C3BV7	
	3/64	3/64	.05	.05	150	150	150	150	150	150	180	Nitrile	10	10	S304GF02N3BC3	
	3/64	1/16	.05	.10	150	120	150	120	150	120	180	Nitrile	10	10	S304GF02N3BV1	
1/4	1/16	1/16	.08	.10	125	120	125	120	125	120	180	Nitrile	10	10	S304GF02N3BC5	
	3/32	3/32	.18	.23	75	25	75	25	75	25	180	Nitrile	10	10	S304GF02N3BC9	
	5/32	3/32	.41	.23	20	75	20	20	75	20	180	Nitrile	10	10	S304GF02N3BV7	
	3/64	3/64	.05	.05	150	150	150	150	150	150	230	Viton	10	10	S304GF02V3BC3	
	3/64	1/16	.05	.10	150	120	150	120	150	120	230	Viton	10	10	S304GF02V3BV1	
1/4	1/16	1/16	.08	.10	125	120	125	120	125	120	230	Viton	10	10	S304GF02V3BC5	
	3/32	3/32	.18	.23	75	25	75	25	75	25	230	Viton	10	10	S304GF02V3BC9	
	5/32	3/32	.41	.23	75	20	75	20	75	20	230	Viton	10	10	S304GF02V3BV7	
	3/64	3/64	.05	.05	150	150	150	150	150	150	366*	Teflon	10	10	S304GF02T3BC3	
	3/64	1/16	.05	.10	150	120	150	120	150	120	366*	Teflon	10	10	S304GF02T3BV1	
1/4	1/16	1/16	.08	.10	125	120	125	120	125	120	366*	Teflon	10	10	S304GF02T3BC5	
	3/32	3/32	.18	.23	75	25	75	25	75	25	366*	Teflon	10	10	S304GF02T3BC9	
	5/32	3/32	.41	.23	75	20	75	20	75	20	366*	Teflon	10	10	S304GF02T3BV7	

^{*} Class H Coil Recommended for High Temperature Applications

S304 – 1/4" NPT, Stainless Steel Body, Normally Open



Part Numbering

1	2	3	4	5	6	7 8	9	10	11	12 13
S	3	0	4	G	F	02	C	3	В	C 3
	Series		Operating Mode	Housing*	Coil Class*	Voltage*	Seal Material	Body Material	Pipe Connection	Orifice Size (Main x Top)
	S30		4: Normally Open			02: 120/60 110/50 " for additional v	C: EPR N: Nitrile V: Viton T: Teflon	3: Stainless Steel		C3: 3/64" x 3/64" V1: 3/64" x 1/16" C5: 1/16" x 1/16" C9: 3/32" x 3/32" V7: 5/32" x 3/32"
			36	e the Englis	Jenny Guide	lor additional v	l	alions and op I		

Coil Data

Coil	Fami	ly
Coll	⊢amı	ly

Type	Size
All	S4

Frequency (Hz)		60	50
Nominal Power (VA)	Inrush	46	46
	Holding	20	23



S304 – 1/4" NPT, Stainless Steel Body, Normally Open

This Page Intentionally Blank