


- 1/4" NPT
- Stainless Steel Body
- 3-Way Direct Acting
- Diverting

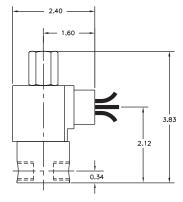


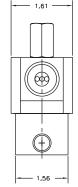
Materials	Seals:		Nitrile, Viton®, Ethylene Propylene or Teflon®				
	Orifices:	Top Main	Stainless Steel Stainless Steel				
Electrical	Standard Hou	using:	Encapsulated Waterproof Conduit (NEMA 4/4X)				
	Optional Housings:		Metallic Conduit, Explosion-proof (NEMA 7), Grommet, Open Frame, Junction Box (single or dual knockouts), DIN; Contact GC Valves Customer Service for others.				
	Standard Voltages:		24, 120, 240 AC 60 Hz; 50 Hz available 6, 12, 24 DC; Contact GC Valves Customer Service for Additional Voltages.				
	Voltage Toler	ance:	±10% of applicable voltage				
	Coil Classes:		F, H, N				
	Standard Lead Length:		24 inch				
Operating Temperature	Ambient (Nor	minal):	32° to 125°F				
Mounting	Position		Any				
Approvals*	Agency		UL Listed, UL Recognized, CSA Approved				

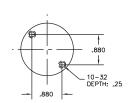
^{*} Not available for all variations

Dimensions/Weight









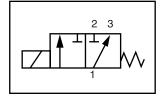
[®] Registered Trademark of DuPont Co.

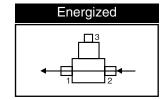


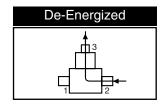
S305 – 1/4" NPT, Stainless Steel Body, Diverting

Valve Selection List

Diverting







	Orifice Size IN		C _v		Operating Pressure Differential (psi)				ć		Power		Model Code			
ize					Maximum					dwe	<u>a</u>	Consumption		(120V/60HZ — 110V/50HZ)		
Pipe Size	11	N				Air/0	Gas	Wa	ter	Ligh	t Oil	Max Fluid Temp.	Material	(Wa	atts)	Shown
NPT	Main	Тор	Main	Тор	AC	DC	AC	DC	AC	DC	°F	Seal I			Stainless Steel Body	
	3/64	1/16	.05	.10	220	220	220	220	_	_	295	EPR	10	10	S305GF02C3BV1	
	1/16	1/16	.08	.10	180	180	180	180	_	_	295	EPR	10	10	S305GF02C3BC5	
	3/32	3/32	.18	.23	125	125	125	125	_	_	295	EPR	10	10	S305GF02C3BC9	
1/4	1/8	3/32	.30	.23	100	100	100	100	_	_	295	EPR	10	10	S305GF02C3BV3	
	5/32	3/32	.41	.23	75	75	75	75	_	_	295	EPR	10	10	S305GF02C3BV7	
	3/16	3/32	.53	.23	60	60	60	60	_	_	295	EPR	10	10	S305GF02C3BV9	
	1/4	3/32	.83	.23	20	20	20	20	_	_	295	EPR	10	10	S305GF02C3BW1	
'	3/64	1/16	.05	.10	220	220	220	220	220	220	180	Nitrile	10	10	S305GF02N3BV1	
	1/16	1/16	.08	.10	180	180	180	180	180	180	180	Nitrile	10	10	S305GF02N3BC5	
	3/32	3/32	.18	.23	125	125	125	125	125	125	180	Nitrile	10	10	S305GF02N3BC9	
1/4	1/8	3/32	.30	.23	100	100	100	100	100	100	180	Nitrile	10	10	S305GF02N3BV3	
	5/32	3/32	.41	.23	75	75	75	75	75	75	180	Nitrile	10	10	S305GF02N3BV7	
	3/16	3/32	.53	.23	60	60	60	60	60	60	180	Nitrile	10	10	S305GF02N3BV9	
	1/4	3/32	.83	.23	20	20	20	20	20	20	180	Nitrile	10	10	S305GF02N3BW1	
1	3/64	1/16	.05	.10	220	220	220	220	220	220	230	Viton	10	10	S305GF02V3BV1	
	1/16	1/16	.08	.10	180	180	180	180	180	180	230	Viton	10	10	S305GF02V3BC5	
	3/32	3/32	.18	.23	125	125	125	125	125	125	230	Viton	10	10	S305GF02V3BC9	
1/4	1/8	3/32	.30	.23	100	100	100	100	100	100	230	Viton	10	10	S305GF02V3BV3	
	5/32	3/32	.41	.23	75	75	75	75	75	75	230	Viton	10	10	S305GF02V3BV7	
	3/16	3/32	.53	.23	60	60	60	60	60	60	230	Viton	10	10	S305GF02V3BV9	
	1/4	3/32	.83	.23	20	20	20	20	20	20	230	Viton	10	10	S305GF02V3BW1	
1	3/64	1/16	.05	.10	220	220	220	220	220	220	366*	Teflon	10	10	S305GF02T3BV1	
	1/16	1/16	.08	.10	180	180	180	180	180	180	366*	Teflon	10	10	S305GF02T3BC5	
	3/32	3/32	.18	.23	125	125	125	125	125	125	366*	Teflon	10	10	S305GF02T3BC9	
1/4	1/8	3/32	.30	.23	100	100	100	100	100	100	366*	Teflon	10	10	S305GF02T3BV3	
	5/32	3/32	.41	.23	75	75	75	75	75	75	366*	Teflon	10	10	S305GF02T3BV7	
	3/16	3/32	.53	.23	60	60	60	60	60	60	366*	Teflon	10	10	S305GF02T3BV9	
	1/4	3/32	.83	.23	20	20	20	20	20	20	366*	Teflon	10	10	S305GF02T3BW1	
										01	11.0-:				. I link Transportuna Auguliantiana	

^{*} Class H Coil Recommended for High Temperature Applications

S305 – 1/4" NPT, Stainless Steel Body, Diverting



Part Numbering

1	2	3	4	5	6	7 8	9	10	11	12 13
S	3	0	5	G	F	0 2	C	3	В	V 1
	Series		Operating Mode	Housing*	Coil Class*	Voltage*	Seal Material	Body Material	Pipe Connection	Orifice Size (Main x Top)
	S30		5: Diverting			02: 120/60 110/50	C: EPR N: Nitrile V: Viton T: Teflon	3: Stainless Steel		V1: 3/64" x 1/16" C5: 1/16" x 1/16" C9: 3/32" x 3/32" V3: 1/8" x 3/32" V7: 5/32" x 3/32" V9: 3/16" x 3/32" W1: 1/4" x 3/32"
			* Se	e the "Engine I	eering Guide	" for additional v	oltages, vari I	ations and op I	itions.	W1: 1/4" x 3/

Coil Data

~ ::	_	• • •
(, VII	Lan	nılv
Coil	ıaı	HIIV

Type	Size
All	S4

Frequency (Hz)		60	50
Nominal Power (VA)	Inrush	46	46
	Holding	20	23



S305 – 1/4" NPT, Stainless Steel Body, Diverting

This Page Intentionally Blank