


- 1/4" NPT
- Stainless Steel Body
- 3-Way Direct Acting
- Normally Open

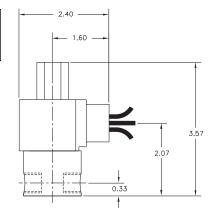


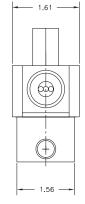
Materials	Seals:		Nitrile, Viton®, Ethylene Propylene or Teflon®				
	Orifices:	Top Main	Stainless Steel Stainless Steel				
Electrical	Standard Ho	using:	Encapsulated Waterproof Conduit (NEMA 4/4X)				
	Optional Hou	usings:	Metallic Conduit, Explosion-proof (NEMA 7), Grommet, Open Frame, Junction Box (single or dual knockouts), DIN; Contact GC Valves Customer Service for others.				
	Standard Voltages:		24, 120, 240 AC 60 Hz; 50 Hz available 6, 12, 24 DC; Contact GC Valves Customer Service for Additional Voltages.				
	Voltage Tole	rance:	±10% of applicable voltage				
	Coil Classes:		F, H, N				
	Standard Lead Length:		24 inch				
Operating Temperature	Ambient (No	minal):	32° to 125°F				
Mounting	Position		Any				
Approvals*	Agency		UL Listed, UL Recognized, CSA Approved				

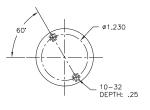
<sup>\*</sup> Not available for all variations

## **Dimensions/Weight**









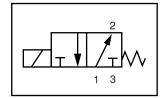
<sup>®</sup> Registered Trademark of DuPont Co.

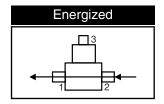


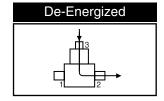
### S314 – 1/4" NPT, Stainless Steel Body, Normally Open

# Valve Selection List

Normally Open







0	Orifice Size C <sub>V</sub>			'V	Operating Pressure Differential (psi)  Maximum					ď.		Power		Model Code	
Pipe Size	11	-			Air/0	Gas	Wa		Ligh	t Oil	Max Fluid Temp.	Seal Material	Consumption (Watts)		( 120V/60HZ — 110V/50HZ ) Shown
NPT_	Main	Тор	Main	Тор	AC	DC	AC	DC	AC	DC	°F	Seall	Seal I		Stainless Steel Body
	3/64	3/64	.05	.05	150	150	150	150	_	_	295	EPR	8	9	S314GF02C3BC3
1/4	3/32	1/16	.20	.10	80	80	80	80	_		295	EPR	8	9	S314GF02C3BW7
1/4	3/32	3/32	.20	.20	45	45	45	45	_		295	EPR	8	9	S314GF02C3BC9
	5/32	3/32	.41	.20	30	15	30	15		l	295	EPR	8	9	S314GF02C3BV9
•	3/64	3/64	.05	.05	150	150	150	150	150	150	180	Nitrile	8	9	S314GF02N3BC3
1/4	3/32	1/16	.20	.10	80	80	80	80	80	80	180	Nitrile	8	9	S314GF02N3BW7
1/4	3/32	3/32	.20	.20	45	45	45	45	45	45	180	Nitrile	8	9	S314GF02N3BC9
	5/32	3/32	.41	.20	30	15	30	15	30	15	180	Nitrile	8	9	S314GF02N3BV9
	3/64	3/64	.05	.05	150	150	150	150	150	150	230	Viton	8	9	S314GF02V3BC3
1/4	3/32	1/16	.20	.10	80	80	80	80	80	80	230	Viton	8	9	S314GF02V3BW7
1/4	3/32	3/32	.20	.20	45	45	45	45	45	45	230	Viton	8	9	S314GF02V3BC9
	5/32	3/32	.41	.20	30	15	30	15	30	15	230	Viton	8	9	S314GF02V3BV9
	3/64	3/64	.05	.05	150	150	150	150	150	150	366*	Teflon	8	9	S314GF02T3BC3
1/4	3/32	1/16	.20	.10	80	80	80	80	80	80	366*	Teflon	8	9	S314GF02T3BW7
1/4	3/32	3/32	.20	.20	45	45	45	45	45	45	366*	Teflon	8	9	S314GF02T3BC9
	5/32	3/32	.41	.10	30	15	30	15	30	15	366*	Teflon	8	9	S314GF02T3BV9

<sup>\*</sup> Class H Coil Recommended for High Temperature Applications

### S314 – 1/4" NPT, Stainless Steel Body, Normally Open



# Part Numbering

1 2 3	4	5	6	7 8	9	10	11	12 13
S 3 1	4	G	F	0 2	C	3	В	<b>C</b> 3
Series	Operating Mode	Housing*	Coil Class*	Voltage*	Seal Material	Body Material	Pipe Connection	Orifice Size (Main x Top)
S31	4: Normally Open * Se	G: Conduit e the "Engine		02: 120/60 110/50 " for additional v	C: EPR N: Nitrile V: Viton T: Teflon oltages, vari	3: Stainless Steel ations and op		C3: 3/64" x 3/64" W7: 3/32" x 1/16" C9: 3/32" x 3/32" V9: 5/32" x 3/32"

#### **Coil Data**

<u> </u>	_	• •
lio, )	-2 $m$	ılv,
( ,( )	Fam	Hν
O 0		y

Туре	Size				
All	S3				

Frequency (Hz)		60	50
Nominal Power (VA)	Inrush	36	36
	Holding	16	17



## S314 – 1/4" NPT, Stainless Steel Body, Normally Open

This Page Intentionally Blank