

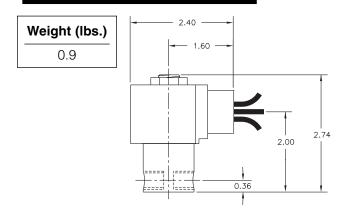
1/8" NPT Stainless Steel Body 2-Way Direct Acting Normally Closed

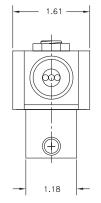


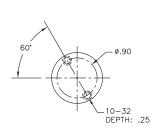
Materials	Seals:	Nitrile, Viton®, Ethylene Propylene, Teflon®, Rulon						
	Orifice:	Stainless Steel						
Electrical	Standard Housing:	Encapsulated Waterproof Conduit (NEMA 4/4X)						
	Optional Housings:	Metallic Conduit, Explosion-proof (NEMA 7), Grommet Open Frame, Junction Box (single or dual knockouts), DIN; Contact GC Valves Customer Service for others.						
	Standard Voltages:	24, 120, 240 AC 60 Hz; 50 Hz available 6, 12, 24 DC; Contact GC Valves Customer Service for Additional Voltages.						
	Voltage Tolerance:	±10% of applicable voltage						
	Coil Classes:	F, H, N						
	Standard Lead Length:	24 inch						
Operating Temperature	Ambient (Nominal):	32°F to 125°F						
Mounting	Position:	Any						
Approvals*	Agency:	UL Safety Shutoff, UL Listed, UL Recognized, CSA Approved, FM Certified						

^{*} Not available for all variations

Dimensions/Weight







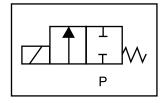
[®] Registered Trademark of DuPont Co.

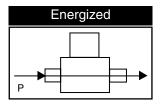


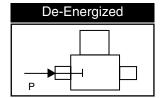
S311 – 1/8" NPT, Stainless Steel Body, Normally Closed

Valve Selection List

Normally Closed







	Size		Operating Pressure Differential (psi))	p.	_	Power		Model Code	
Size	Ö						Maxi	mum				ax Fem	erial		mption		
Pipe 9	Orifice		Minimum	Air/	Gas	Wa	ater	Ligh	t Oil	Ste	am*	Max Fluid Temp.	Seal Material	(Watts)		(120V/60HZ — 110V/50HZ) Shown	
NPT	in.	C _v	Min	AC	DC	AC	DC	AC	DC	AC	DC	°F	Se	AC DC		Stainless Steel Body	
	1/32	.03	0	2000	2000	2000	2000	_	_	150*	150*	295	EPR	8	9	S311GF02C2AC1	
	3/64	.05	0	770	420	770	420	_	_	150*	150*	295	EPR	8	9	S311GF02C2AC3	
	1/16	.10	0	560	185	560	185	_	_	150*	150*	295	EPR	8	9	S311GF02C2AC5	
	5/64	.15	0	400	150	400	150	_	_	150*	150*	295	EPR	8	9	S311GF02C2AC7	
1/8	3/32	.21	0	300	130	300	130	_	_	150*	130*	295	EPR	8	9	S311GF02C2AC9	
	7/64	.29	0	210	90	210	90	_	_	150*	90*	295	EPR	8	9	S311GF02C2AD3	
	1/8	.32	0	155	60	155	60	_	_	150*	60*	295	EPR	8	9	S311GF02C2AD5	
	5/32	.43	0	105	35	105	35	_	_	105*	35*	295	EPR	8	9	S311GF02C2AD7	
	3/16	.49	0	75	20	75	20	_	_	75*	20*	295	EPR	8	9	S311GF02C2AE1	
	1/32	.03	0	2000	2000	2000	2000	2000	2000	_		180	Nitrile	8	9	S311GF02N2AC1	
	3/64	.05	0	770	420	770	420	770	420		_	180	Nitrile	8	9	S311GF02N2AC3	
	1/16	.10	0	560	185	560	185	560	185	_	_	180	Nitrile	8	9	S311GF02N2AC5	
	5/94	.15	0	400	150	400	150	400	150	_	_	180	Nitrile	8	9	S311GF02N2AC7	
1/8	3/32	.21	0	300	130	300	130	300	130	_		180	Nitrile	8	9	S311GF02N2AC9	
	7/64	.14	0	210	90	210	90	210	90	_		180	Nitrile	8	9	S311GF02N2AD3	
	1/8	.32	0	155	60	155	60	155	60	_		180	Nitrile	8	9	S311GF02N2AD5	
	5/32	.43	0	105	35	105	35	105	35	_		180	Nitrile	8	9	S311GF02N2AD7	
	3/16	.49	0	75	20	75	20	75	20	_		180	Nitrile	8	9	S311GF02N2AE1	
	1/32	.03	0	2000	2000	2000	2000	2000	2000	_	_	230	Viton	8	9	S311GF02V2AC1	
	3/64	.05	0	770	420	770	420	770	420	_		230	Viton	8	9	S311GF02V2AC3	
	1/16	.10	0	560	185	560	185	560	185	_	_	230	Viton	8	9	S311GF02V2AC5	
	5/64	.15	0	400	150	400	150	400	150	_	_	230	Viton	8	9	S311GF02V2AC7	
1/8	3/32	.21	0	300	130	300	130	300	130	_	_	230	Viton	8	9	S311GF02V2AC9	
	7/64	.29	0	210	90	210	90	210	90		_	230	Viton	8	9	S311GF02V2AD3	
	1/8	.32	0	155	60	155	60	155	60	_	_	230	Viton	8	9	S311GF02V2AD5	
	5/32	.43	0	105	35	105	35	105	35	_	_	230	Viton	8	9	S311GF02V2AD7	
	3/16	.49	0	75	20	75	20	75	20	_	_	230	Viton	8	9	S311GF02V2AE1	

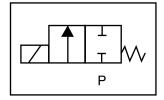
^{*} Class H Coil Recommended for Steam and Other High Temperature Applications

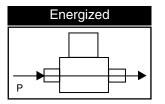
S311 – 1/8" NPT, Stainless Steel Body, Normally Closed

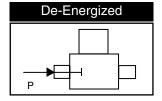


Valve Selection List

Normally Closed







	Size		(Operating Pressure Differential (psi)								wor	Model Code				
Size							Maxi	imum				ax Tem	erial		mption		
Pipe	Orifice		Minimum	Air/Gas		Water		Light Oil		Steam*		Max Fluid Temp.	Fluid Tem		atts)	Shown	
NPT	in.	C _v	Min	AC	DC	AC	DC	AC	DC	AC	DC	°F	Se	AC DC		Stainless Steel Body	
	1/32	.03	0	2000	2000	2000	2000	2000	2000	150*	150*	366	Rulon	8	9	S311GF02R2AC1	
	3/64	.05	0	770	420	770	420	770	420	150*	150*	366	Rulon	8	9	S311GF02R2AC3	
	1/16	.10	0	560	185	560	185	560	185	150*	150*	366	Rulon	8	9	S311GF02R2AC5	
	5/64	.15	0	400	150	400	150	400	150	150*	150*	366	Rulon	8	9	S311GF02R2AC7	
1/8	3/32	.21	0	300	130	300	130	300	130	150*	130*	366	Rulon	8	9	S311GF02R2AC9	
	7/64	.29	0	210	90	210	90	210	90	150*	90*	366	Rulon	8	9	S311GF02R2AD3	
	1/8	.32	0	155	60	155	60	155	60	150*	60*	366	Rulon	8	9	S311GF02R2AD5	
	5/32	.43	0	105	35	105	35	105	35	105*	35*	366	Rulon	8	9	S311GF02R2AD7	
	3/16	.49	0	75	20	75	20	75	20	75*	20*	366	Rulon	8	9	S311GF02R2AE1	
	1/32	.03	0	2000	2000	2000	2000	2000	2000	150*	150*	366	Teflon	8	9	S311GF02T2AC1	
	3/64	.05	0	770	420	770	420	770	420	150*	150*	366	Teflon	8	9	S311GF02T2AC3	
	1/16	.10	0	560	185	560	185	560	185	150*	150*	366	Teflon	8	9	S311GF02T2AC5	
	5/64	.15	0	400	150	400	150	400	150	150*	150*	366	Teflon	8	9	S311GF02T2AC7	
1/8	3/32	.21	0	300	130	300	130	300	130	150*	130*	366	Teflon	8	9	S311GF02T2AC9	
	7/64	.29	0	210	90	210	90	210	90	150*	90*	366	Teflon	8	9	S311GF02T2AD3	
	1/8	.32	0	155	60	155	60	155	60	150*	60*	366	Teflon	8	9	S311GF02T2AD5	
	5/32	.43	0	105	35	105	35	105	35	105*	35*	366	Teflon	8	9	S311GF02T2AD7	
	3/16	.49	0	75	20	75	20	75	20	75*	20*	366	Teflon	8	9	S311GF02T2AE1	

^{*} Class H Coil Recommended for Steam and Other High Temperature Applications



S311 – 1/8" NPT, Stainless Steel, Normally Closed

Part Numbering

1 2 3	4	5	6	7 8	9	10	11	12 13
S 3 1	1	G	F	0 2	C	2	A	C 1
Series	Operating Mode	Housing*	Coil Class*	Voltage*	Seal Material	Body Material	Pipe Connection	Orifice Size
S31	1: Normally Closed * Se		H: Class H	02: 120/60 110/50 " for additional v	C: EPR N: Nitrile V: Viton R: Rulon T: Teflon voltages, vari	2: Stainless Steel ations and op	A: 1/8" NPT	C1: 1/32" C3: 3/64" C5: 1/16" C9: 5/64" C9: 3/32" D3: 7/64" D5: 1/8" D7: 5/32" E1: 3/16"

Coil Data

~ "	_	• • •
	Far	ทเไง
\sim 011	ı uı	1 1 I I V

Туре	Size
All	S3

Frequency (Hz)		60	50
Nominal Power (VA)	Inrush	36	36
	Holding	13	14