

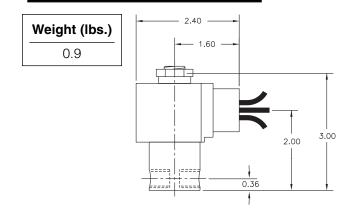
1/8" NPTStainless Steel2-Way Direct ActingNormally Open

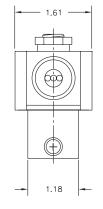


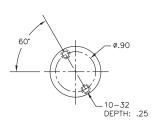
Materials	Seals:	Nitrile, Viton®, Ethylene Propylene, Teflon®, Rulon				
	Orifice:	Stainless Steel				
Electrical	Standard Housing:	Encapsulated Waterproof Conduit (NEMA 4/4X)				
	Optional Housings:	Metallic Conduit, Explosion-proof (NEMA 7), Grommet Open Frame, Junction Box (single or dual knockouts), DIN; Contact GC Valves Customer Service for others.				
	Standard Voltages:	24, 120, 240 AC 60 Hz; 50 Hz available 6, 12, 24 DC; Contact GC Valves Customer Service for Additional Voltages.				
	Voltage Tolerance:	±10% of applicable voltage				
	Coil Classes:	F, H, N				
	Standard Lead Length:	24 inch				
Operating Temperature	Ambient (Nominal):	32°F to 125°F				
Mounting	Position:	Any				
Approvals*	Agency:	UL Listed, UL Recognized, CSA Approved				

^{*} Not available for all variations

Dimensions/Weight







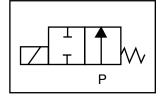
[®] Registered Trademark of DuPont Co.

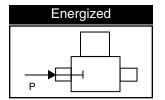


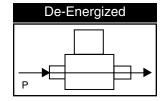
S312 – 1/8" NPT, Stainless Steel Body, Normally Open

Valve Selection List

Normally Open







4)	Size			Operating Pressure Differential (psi)						i)	و	_	Power		Model Code		
Size	S e				Maximum							Max Fluid Temp.	eria	Consumption (Watts)		(120V/60HZ — 110V/50HZ)	
Pipe (Orifice		Minimum	Air/	Air/Gas Water		ater	Light Oil Steam*		Seal Material	Shown						
₾.	0		ini					_					eal	10 70		Otaliala a Otalal Dadi.	
NPT	in.	C _V	Σ	AC	DC	AC	DC	AC	DC	AC	DC	°F	o)	AC	DC	Stainless Steel Body	
	1/32	.03	0			2000		_	_	150*	150*	295	EPR	8	9	S312GF02C2AC1	
	3/64	.05	0	350	350		350	_	_	150*	150*	295	EPR	8	9	S312GF02C2AC3	
	1/16	.10	0	_		200		_	_	150*	150*	295	EPR	8	9	S312GF02C2AC5	
1/8	5/64	.15	0	140			140	_	_	140*	140*	295	EPR	8	9	S312GF02C2AC7	
., •	3/32	.22	0	105			105	_	_	105*	105*	295	EPR	8	9	S312GF02C2AC9	
	7/64	.25	0	80	80	80	80	_	_	80*	80*	295	EPR	8	9	S312GF02C2AD3	
	1/8	.30	0	60	60	60	60	_	_	60*	60*	295	EPR	8	9	S312GF02C2AD5	
	3/16	.65	0	30	30	30	30	_	_	30*	30*	295	EPR	8	9	S312GF02C2AE1	
	1/32	.03	0			2000		_	_	_	—	180	Nitrile	8	9	S312GF02N2AC1	
	3/64	.05	0	350	350				350	_	_	180	Nitrile	8	9	S312GF02N2AC3	
	1/16	.10	0			200			200	_	_	180	Nitrile	8	9	S312GF02N2AC5	
1/8	5/64	.15	0	140			140		140	_	_	180	Nitrile	8	9	S312GF02N2AC7	
1/0	3/32	.22	0	105			105	105	105	_	_	180	Nitrile	8	9	S312GF02N2AC9	
	7/64	.25	0	80	80	80	80	80	80	_	_	180	Nitrile	8	9	S312GF02N2AD3	
	1/8	.30	0	60	60	60	60	60	60	_	_	180	Nitrile	8	9	S312GF02N2AD5	
	3/16	.65	0	30	30	30	30	30	30	_	—	180	Nitrile	8	9	S312GF02N2AE1	
	1/32	.03	0			2000			2000	_	_	230	Viton	8	9	S312GF02V2AC1	
	3/64	.05	0	350	350		350	350	350	—	_	230	Viton	8	9	S312GF02V2AC3	
	1/16	.10	0	200	200	200	200	200	200	_	_	230	Viton	8	9	S312GF02V2AC5	
1/8	5/64	.15	0	140	140	140	140	140	140	_	_	230	Viton	8	9	S312GF02V2AC7	
1/0	3/32	.22	0	105	105	105	105	105	105	_	_	230	Viton	8	9	S312GF02V2AC9	
	7/64	.25	0	80	80	80	80	80	80	_	_	230	Viton	8	9	S312GF02V2AD3	
	1/8	.30	0	60	60	60	60	60	60	_		230	Viton	8	9	S312GF02V2AD5	
	3/16	.65	0	30	30	30	30	30	30	_	_	230	Viton	8	9	S312GF02V2AE1	
	1/32	.03	0	2000	2000	2000					150*	366	Rulon	8	9	S312GF02R2AC1	
	3/64	.05	0	350	350	350	350	350	350	150*	150*	366	Rulon	8	9	S312GF02R2AC3	
	1/16	.10	0	200	200	200	200	200	200	150*	150*	366	Rulon	8	9	S312GF02R2AC5	
1/8	5/64	.15	0	140	140	140	140	140	140	150*	150*	366	Rulon	8	9	S312GF02R2AC7	
1/0	3/32	.22	0	105	105	105	105	105	105	150*	150*	366	Rulon	8	9	S312GF02R2AC9	
	7/64	.25	0	40	40	40	40	40	40	40*	40*	366	Rulon	8	9	S312GF02R2AD3	
	1/8	.30	0	60	60	60	60	60	60	60*	60*	366	Rulon	8	9	S312GF02R2AD5	
	3/16	.65	0	30	30	30	30	30	30	30*	30*	366	Rulon	8	9	S312GF02R2AE1	
	1/32	.03	0	2000	2000	2000	2000	2000	2000	150*	150*	366	Teflon	8	9	S312GF02T2AC1	
	3/64	.05	0	_		600					150*	366	Teflon	8	9	S312GF02T2AC3	
	1/16	.10	0			200						366	Teflon	8	9	S312GF02T2AC5	
4/0	5/64	.15	0			140						366	Teflon	8	9	S312GF02T2AC7	
1/8	3/32	.22	0			105				150*		366	Teflon	8	9	S312GF02T2AC9	
	7/64	.25	0	80	80	80	80	80	80		80	366	Teflon	8	9	S312GF02T2AD3	
	1/8	.30	0	60	60	60	60	60	60	60*	60*	366	Teflon	8	9	S312GF02T2AD5	
	3/16	.65	0	30	30	30	30	30	30	30*	30*	366	Teflon	8	9	S312GF02T2AE1	
	-,	1.55		,										_	-	20 0:: 0 : -: -: · !	

* Class H Coil Recommended for Steam and Other High Temperature Applications

GC Valves Customer Service: 800-828-0484 (7:30am to 4pm ET) or 800-582-4232 (7:30am to 4pm PT)

S312 – 1/8" NPT, Stainless Steel Body, Normally Open



Part Numbering

1	2	3	4	5	6	7 8	9	10	11	12 13	
S	3	1	2	G	F	0 2	V	2	Α	C 1	
	Series		Operating Mode	Housing*	Coil Class*	Voltage*	Voltage* Seal Body Material Materia		Pipe Connection	Orifice Size	
	S31		2: Normally Open	G: Conduit	H: Class H		C: EPR N: Nitrile V: Viton R: Rulon T: Teflon	2: Stainless Steel	A: 1/8" NPT	C1: 1/32" C3: 3/64" C5: 1/16" C9: 3/32" D5: 1/8" E1: 3/16"	
			* See the "Engineering Guide" for additional voltages, variations and options.								

Coil Data

Coil Family								
Type	Size							
All	S3							

Frequency (Hz)		60	50
Nominal Power (VA)	Inrush	36	36
	Holding	18	19



S312 – 1/8" NPT, Stainless Steel Body, Normally Open

This Page Intentionally Blank