# S21 Series



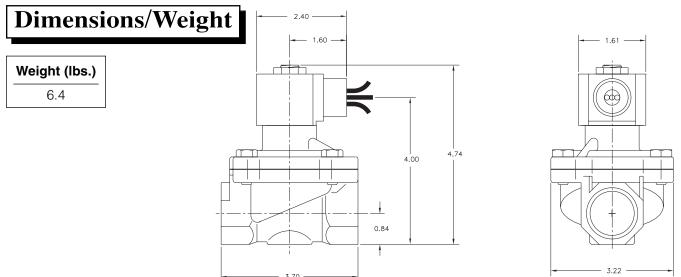
- 1" NPT
- Stainless Steel Body Type 316
- 2-Way Piloted Diaphragm
- Normally Closed



Materials	Seals:		Nitrile, Viton®, Ethylene Propylene					
	Orifice:	Pilot Main	Stainless Steel Stainless Steel Ø 1"					
Electrical	Standard Ho	ousing:	Encapsulated Waterproof Conduit (NEMA 4/4X)					
	Optional Ho	usings:	Metallic Conduit, Explosion-proof (NEMA 7), Grommet, Open Frame, Junction Box (single or dual knockouts), DIN; Contact GC Valves Customer Service for others.					
	Standard Voltages:		24, 120, 240 AC 60 Hz; 50 Hz available 6, 12, 24 DC; Contact GC Valves Customer Service for Additional Voltages.					
	Voltage Tole	rance:	±10% of applicable voltage					
	Coil Classes	S:	F, H, N					
	Standard Lead Length:		24 inch					
Operating Temperature	Ambient (No	ominal):	32°F to 125°F					
Mounting	Position:		Vertical and Upright					
Approvals*	Agency:		UL Listed, UL Recognized, CSA Approved					

<sup>\*</sup> Not available for all variations

<sup>®</sup> Registered Trademark of DuPont Co.



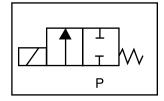
GC Valves Customer Service: 800-828-0484 (7:30am to 4pm ET) or 800-582-4232 (7:30am to 4pm PT)

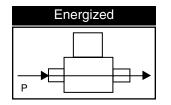


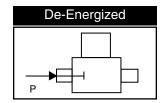
### S211 – 1" NPT, Stainless Steel Body Type 316, Normally Closed

# Valve Selection List

Normally Closed







Size	Size		C	perating Pressure Differential (psi)  Maximum						i)	k amp.	a	Power Consumption		Model Code		
Pipe Si	Orifice		ш	Air/	Gas	Wa	ater	Ligh	nt Oil	Ste	am*	Max Fluid Temp.	Material	(Watts)		( 120V/60HZ — 110V/50HZ ) Shown	
NPT	IN	C <sub>v</sub>	Minimum	AC	DC	AC	DC	AC	DC	AC	DC	°F	Seall	AC	DC	Stainless Steel Body Type 316	
	1	13	5	200	150	150	150	_	_	_	_	295	EPR	8	9	S211GF02E7FG9	
4	1 1	13	5	200	150	150	150	100	100	_	_	180	Nitrile	8	9	S211GF02J7FG9	
'	1	13	5	200	150	150	150	100	100	_	_	230	Viton	8	9	S211GF02L7FG9	
	1	13	5	_	_	_	_	_	_	50*	50*	295	EPR	8	9	S211GH02E7FG9	

<sup>\*</sup> Class H Coil Recommended for Steam and Other High Temperature Applications

## **Part Numbering**

1 2	3	4	5	6	7 8	9	10	11	12 13
<b>S</b> 2	1	1	G	F	0 2	E	7	F	<b>G</b> 9
Series		Operating Mode	Housing*	Coil Class*	Voltage*	Seal Material	Body Material	Pipe Connection	Orifice Size
S21		1: Normally Closed		F: Class F H: Class H	110/50	E: EPR J: Nitrile L: Viton	7: 316 SS	F: 1" NPT	G9: 1"
		* See the "Engineering Guide" for additional voltages, variations and options.							

#### **Coil Data**

Coil Family								
Type	Size							
ALL	S3							

Frequency (Hz)		60	50
Nominal Power (VA)	Inrush	36	36
	Holding	13	14