S21 Series



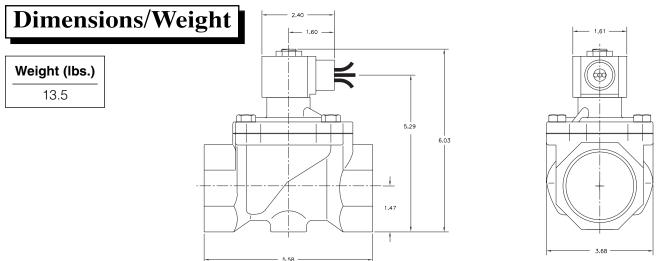
- 2" NPT
- Brass Body
- 2-Way Piloted Diaphragm
- Normally Closed



Materials	Seals:		Nitrile, Viton®, Ethylene Propylene					
	Orifice:	Pilot Main	Stainless Steel Brass Ø 1 1/4"					
Electrical	Standard Ho	ousing:	Encapsulated Waterproof Conduit (NEMA 4/4X)					
	Optional Hou	usings:	Metallic Conduit, Explosion-proof (NEMA 7), Grommet, Open Frame, Junction Box (single or dual knockouts), DIN; Contact GC Valves Customer Service for others.					
	Standard Voltages:		24, 120, 240 AC 60 Hz; 50 Hz available 6, 12, 24 DC; Contact GC Valves Customer Service for Additional Voltages.					
	Voltage Tole	rance:	±10% of applicable voltage					
	Coil Classes	:	F, H, N					
	Standard Le	ad Length:	24 inch					
Operating Temperature	Ambient (No	minal):	32°F to 125°F					
Mounting	Position:		Vertical and Upright					
Approvals*	Agency:		UL Listed, UL Recognized, CSA Approved					

* Not available for all variations

® Registered Trademark of DuPont Co.

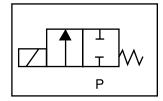


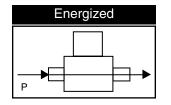


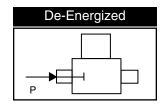
S211 – 2" NPT, Brass Body, Normally Closed

Valve Selection List

Normally Closed







Size	Size		C	Operating Pressure Differential (psi) Maximum							i)	mp.	<u>a</u>	Power Consumption		Model Code	
Pipe Si	Orifice		imum	Air/	Gas	Wa	ater	Ligh	t Oil	Ste	am*	Max Fluid Temp.	Material	(Watts)		(120V/60HZ — 110V/50HZ Shown	
NPT	IN	C _v	Minim	AC	DC	AC	DC	AC	DC	AC	DC		Seall	AC	DC	Brass Body	
	1 1/4	28	5	200	150	150	150	_	_	_	_	295	EPR	8	9	S211GF02C5JJ2	
1 1/4		28	5	200	150	150	150	85	85	_	_	180	Nitrile	8	9	S211GF02N5JJ2	
2	1 1/4	28	5	200	150	150	150	85	85	_	_	230	Viton	8	9	S211GF02V5JJ2	
	1 1/4 28		5	_	_	_	_	_	_	50*	50*	295	EPR	8	9	S211GH02C5JJ2	

^{*} Class H Coil Recommended for Steam and Other High Temperature Applications

Part Numbering

1	2	3	4	5	6	7 8	9	10	11	12 13
S	2	1	1	G	F	0 2	C	5	J	J 2
	Series		Operating Mode	Housing* Coil Class*		Voltage*	Seal Material	Body Material	Pipe Connection	Orifice Size
	S21 1		1: Normally Closed		H: Class H		C: EPR N: Nitrile V: Viton	5: Brass	J: 2" NPT	J2: 1 1/4"
			* See the "Engineering Guide" for additional voltages, variations and options.							

Coil Data

Coil Family

Type	Size
ALL	S3

Frequency (Hz)		60	50
Nominal Power (VA)	Inrush	36	36
	Holding	13	14