K13 Series



- 3/4" NPT
- Brass Body
- 3-Way Lever-Acting
- Universal

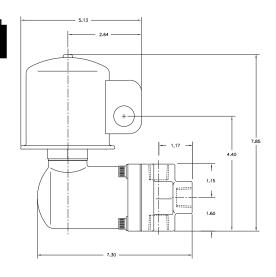


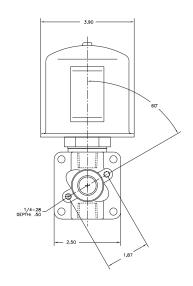
Materials	Seals:	Stainless Steel				
	Orifices:	Stainless Steel				
Electrical	Standard Housing:	Junction Box				
	Optional Housings:	Conduit (NEMA)1, Watertight (NEMA 4)				
	Standard Voltages:	24, 120, 240 AC 60 Hz; 50 Hz available. Contact GC Valves Customer Service for additional voltages.				
	Voltage Tolerance:	±10% of applicable voltage				
	Coil Classes:	F, H				
	Standard Lead Length:	6 inch				
Operating Temperature	Ambient (Nominal):	32° to 125°F				
Mounting	Position:	Vertical Only				
Approvals*	Agency:	UL Listed				

^{*} Not available for all variations

Dimensions/Weight

Weight (lbs.)



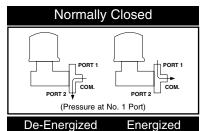


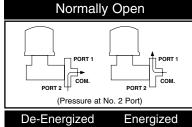


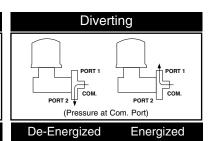
K13 – 3/4" NPT, Brass Body, Universal

Valve Selection List









Size	Size		(Operating Pressure Differential (psi) Maximum					ax Temp.		Power Consumption		Model Code		
Pipe Si	Orifice		mnı	Wa	ıter	Ligh	t Oil	Heate	nd #6 d Fuel)il	May Fluid Te		(Watts)		(120V/60HZ — 110V/50HZ Shown	
NPT	IN	C _v	Minim	AC	DC	AC	DC	AC	DC	°F	AC	DC	Coil C	Brass Body	
	1/8	.25	0	275	_	275	_	275	_	250	28	_	F*	K13DF1252	
0/4	3/16	.58	0	125	_	125	_	125	_	250	28	_	F*	K13DF1352	
3/4	1/4	.85	0	100	_	100	_	100	_	250	28	_	F*	K13DF1452	
	13/32	1.27	0	25	_	25	_	25	_	250	28	_	F*	K13DF1552	

^{*} Class H Coil Recommended for High Temperature Applications

Part Numbering

1 2 3	4	5	6	7	8	9		
K 1 3	D	F	1	2	5	2		
Series	Body Size	Housing*	Seal	Orifice Size	Pipe Connection	Voltage*		
K13	D: Standard	F: Class F H: Class H	1: Stainless Steel	2: 1/8" 3: 3/16" 4: 1/4" 5: 13/32"	5: 3/4"	2: 120/60 110/50 4: 240/60 220/50		
	* See the "Engineering Guide" for additional voltages, variations and options.							

Coil Data

Coil Family

Type	Size						
D	C300						

Frequency (Hz)		60	50
Nominal Power (VA)	Inrush	278	278
	Holding	67	72