S20 Series



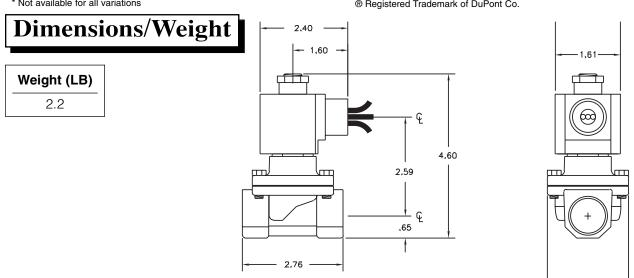
- 3/4" NPT
- Stainless Steel Body **Type 316**
- 2-Way Zero Differential **Piloted Diaphragm**
- Normally Open



Materials	Seals:		Nitrile, Viton®, Ethylene Propylene					
	Orifice:	Pilot Main	Stainless Steel Stainless Steel Ø 3/4"					
Electrical	Standard Ho	ousing:	Encapsulated Waterproof Conduit (NEMA 4/4X)					
	Optional Ho	usings:	Metallic Conduit, Explosion-proof (NEMA 7), Grommet, Open Frame, Junction Box (single or dual knockouts), DIN; Contact GC Valves Customer Service for others.					
	Standard Vo	oltages:	24, 120, 240 AC 60 Hz; 50 Hz available 6, 12, 24 DC; Contact GC Valves Customer Service for Additional Voltages.					
	Voltage Tole	rance:	±10% of applicable voltage					
	Coil Classes	S:	F, H, N					
	Standard Le	ad Length:	24 inch					
Operating Temperature	Ambient (No	ominal):	32°F to 125°F					
Mounting	Position:		Any					
Approvals*	Agency:		UL Listed, UL Recognized, CSA Approved					

^{*} Not available for all variations

[®] Registered Trademark of DuPont Co.

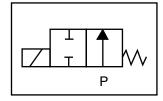


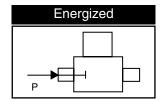


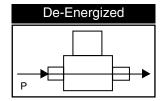
S202 – 3/4" NPT, Stainless Steel Body-Type 316, Normally Open

Valve Selection List

Normally Open



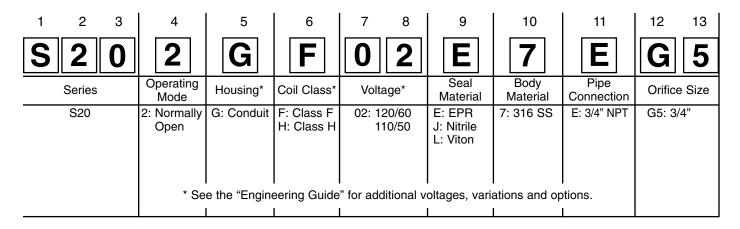




Size	Size		C	Operating Pressure Differential (psi) Maximum						(psi)	mb.	rial	Power Consumption		Model Code	
Pipe Si	Orifice		imum	Air/	Gas	Wa	ater	Ligh	nt Oil	Steam*	Max luid Temp	Materi	(Watts)		(120V/60HZ — 110V/50HZ) Shown	
NPT	IN	C _V	Minim	AC	DC	AC	DC	AC	DC	AC	°F	Seal	AC	DC	Stainless Steel Body Type 316	
3/4	3/4	6.7	0	200	125	200	125	_	_	_	295	EPR	11	10	S202GF02E7EG5	
	3/4	6.7	0	200	125	200	125	200	125	_	180	Nitrile	11	10	S202GF02J7EG5	
	3/4	6.7	0	200	125	200	125	200	125	_	230	Viton	11	10	S202GF02L7EG5	
	3/4	6.7	0	_	_	_	_	_	_	50*	295	EPR	11	_	S202GH02E7EG5	

^{*} Class H Coil Recommended for Steam and Other High Temperature Applications

Part Numbering



Coil Data

Coil Family

Type	Size
All	S4

Frequency (Hz)		60	50
Nominal Power (VA)	Inrush	46	46
	Holding	22	25